

20 YEARS AND COUNTING.





For over 20 years, Walker Bay has been designing and building the most innovative, versatile and enjoyable boats on the market. It is our mission to provide our customers with smart, simple, user-friendly solutions so they can fully enjoy being out on the water. We constantly strive to create products that offer better value and fresh thinking, and we take pride in the joy it brings to those who own them.

Walker Bay doesn't just manufacture marine products, we share a passion for boating and a life spent on the water. We stand behind our products, and what's more, we use them. Each product we make goes through extensive design and testing so we can offer a better experience for our customers.

Since 1997 Walker Bay has won over a dozen awards for product innovation, design, and outstanding business practices. Our company was founded on the principles of dependability and customer satisfaction so it is easy to see why there are more than 100,000 Walker Bay boats in use in over 50 countries around the world.



A PASSION FOR DESIGN.



A BETTER DESIGN. A BETTER BOAT.

At Walker Bay we take the time to consider every aspect as to how our boats might be used. We pay attention to every detail to give our customers a better boating experience. From our biggest deluxe RIB, the Generation 525 with its passenger leaning post that doubles as a boarding handle, to our smallest roll-ups with trim tabs and lifting grips molded into the transom. We go the extra mile to give our customers the best.



Our curved deep V-Hulls glide through chop and deflect spray downwards.



A wide bow allows for 20% more space and blocks spray for a drier ride.

All of our inflatables are designed to be more spacious and are easy to get in and out from the bow. A wider bow also means less water spray so you and your passengers can enjoy a drier ride. Our unique curved deep V-Hull design provides a sharper entry point while cutting through waves and causes water to be directed back down for a smoother ride in rough conditions and less spray into the boat.

Walker Bay has been recognized for innovation throughout the boating industry:












TUBE CONSTRUCTION.


All Walker Bay inflatable boats are built using the finest materials available. They are designed to be incredibly durable and built to perform. Our relentless attention to detail means you can feel confident you own one of the world's finest inflatable boats.

Walker Bay is proud to offer a choice of either name brand ORCA[®] CSM or Heytex[®] PVC fabric on all our boats. ORCA[®] CSM is the best tube fabric available and is engineered to withstand high UV exposure in tropical climates. We guarantee our ORCA CSM tubes for 10 years, the longest warranty in the industry.

German made Heytex[®] PVC offers a combination of rugged durability and value. It is the best PVC fabric available with extensive real world testing. Our Heytex[®] PVC tubes incorporate 3-layer welded seams for the strongest seam bond possible and are guaranteed for 5 years.







CRAFTSMANSHIP IS THE KEY.





HULL CONSTRUCTION.

Walker Bay uses the most advanced manufacturing processes to create better built hulls that ride better and last longer. Our DuraTech™ fiberglass construction is an environmentally friendly vacuum molding process producing a hull 40% more durable and 30% lighter than traditional fiberglass and our award winning DuraLight[™] Genesis hull, the only injection molded polypropylene hull in the world, offers unprecedented durability and impact resistance. Innovative construction methods such as these are what make Walker Bay a leader in the marine industry.









GENERATION. LUXURY REFINED.

WALKER BAY

HONDA

A NEW LEVEL OF EXCELLENCE.

With elegant European styling and a sporty wide-body frame, the Generation Series will exceed your expectations in both form and function. With detailed attention to hull design and hydrodynamics, Generation outperforms its class with incredible handling. The spacious interior of the open cockpit design affords ample space for cargo and crew. Welcome to the modern age of luxury rigid inflatable boats.

SMOOTHER RIDE. MORE SPACE.

Generation Rigid Inflatable Boats have an extra deep V-Hull for a smoother ride in rough water. The custom built proprietary fuel tank in each Generation makes the ride even smoother by balancing weight distribution in the boat. The forward position of the fuel tank also improves planing performance. The innovative walk through layout makes seating more comfortable and moving around the boat easier.







GENERATION 525



INNOVATIVE DESIGN. UNSURPASSED QUALITY.

The Generation 525 will exceed your expectations in both function and comfort. Our attention to hull design and engineering along with more standard features have resulted in a truly world class deluxe RIB.

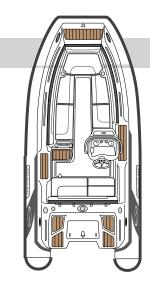
STANDARD FEATURES

- LED Courtesy Lights
- Deluxe Cushions

- Deluxe Boarding Ladder Retractable Ski Pole • Bow Area Deluxe Sun Bed Sunbrella Boat Cover

- Console w. Passenger Backrest Cushion
- Hydraulic Tilt Steering System
- Deluxe 13" Steering Wheel
- Port and Starboard Boarding Steps
- Removable Leaning Post / Boarding Handle
- Driver's Side Flip-up Bolster Seat
- 5 Stainless Steel Cup Holders
- Heavy Duty Stainless Steel Towing Rings
- 6 Stainless Steel Handrails
- 4 Stainless Steel Pop-up Cleats
- 2 Davit Lifting Point Options
- 7 Stainless Steel Davit Lifting Points
- Low Profile LED Bow Light
- Fresh Water Shower (10G/38L Capacity)
- 2 Insulated Cooler Lockers
- Recessed Teak or EVA Boarding Steps

OPTIONAL FEATURES



GENERATION 525

OVERALL LENGTH OVERALL BEAM WEIGHT kg/lbs MAX PERSONS MAX LOAD kg/lbs **RECOMMENDED HP** MAXIMUM HP

525 cm / 17' 2"
254 cm / 8'4"
527 /1160
10
1250 / 2750
90
115



Open layout, more room in the bow



Leaning post boarding handle



Retractable ski post (optional)



Flip-up bolster seat



Console backrest cushion



Integrated LED deck lights

GENERATION 450 / 400

GENERATION 450

The exceptional ride of the 450's deep V-Hull plus the additional 75HP rating results in exhilarating performance. An integrated telescopic ski pole and rear fold down boarding ladder are both standard features on the 450 and 400.

GENERATION 400

The Generation 400 has incredible space and ride that is unprecedented in a 4.0m / 13' Deluxe rigid inflatable. More leg room, additional rear storage and a deep V-Hull provide more comfort and space than any other RIB in its class.

GENERATION 450 (custom cushions shown)

Both the 450 and 400 come standard with an integrated telescopic ski pole and rear fold down boarding ladder.



Deeper V-Hull than other boats its size means Generation handles rough water better and is more comfortable to drive.







Ergonomic console design leaves more

legroom for the driver and has more

space for mounting accessories.



Push button stern hatch allows plenty

The incredibly smooth ride and ample space in the 400 and 450 Generation are a step above all other luxury rigid inflatables. Both models include a superior layout and ample storage. The standard integrated ski pole and boarding ladder provide more fun on and in the water.







OVERALL LENGTH	450 cm / 14' 9"
OVERALL BEAM	214 cm / 84"
INSIDE LENGTH	281 cm / 111"
INSIDE BEAM	106 cm / 42"
TUBE DIAMETER	51 cm / 20"
TUBE MATERIAL	ORCA CSM
PERSON CAPACITY	8
WEIGHT kg / lbs	287 / 633
SHAFT LENGTH	Long
RECOMMENDED HP	60
MAXIMUM HP	75

GENERATION 450

G	E	Ν	E	R/	AT	'IC	N(40	0

400 cm / 13' 1"
197 cm / 77"
238 cm / 94"
94 cm / 37"
48 cm / 19"
ORCA CSM
7
259 / 571
Long
50
50

GENERATION 360 / 340



Bow & stern steps with teak or EVA with no handles or railings to trip over.

Custom V-Fit integrated fuel tank reduces vibration, contributes to earlier planing, and allows more space for storage.

FUEL

Comfortable flush mount throttle location recessed beside driver so you don't have to stretch when throttling up. Ergonomic console. Console design leaves more legroom for the driver and has more space for mounting extras.



GENERATION 360

The Generation 360 is exceptionally spacious for a boat its size. A walk through interior allows for easy maneuverability and ample storage keeps the cockpit free and clear. The console has more legroom for the driver and room to stretch out a leg while the heavy-duty, high-density cushions provide exceptionally comfortable seating.

GENERATION 340

The Generation 340 is a remarkable boat for its size. It offers the same layout, interior space and smooth ride of the larger Generation 360 while actually being smaller and lighter overall.

The 340 and 360 Generation offer incredible legroom and space for a small deluxe RIB. The walk-through layout, deep V-Hull and integrated custom fit fuel tank in the bow make them drive and feel like a larger RIB while remaining small and compact.







GENERATION 360	GENERATION 340
363 cm / 11' 11"	342 cm / 11' 3"
188 cm / 74"	183 cm / 72"
218 cm / 86"	192 cm / 76"
85 cm / 34"	85 cm / 34"
48 cm / 19"	46 cm / 18"
ORCA CSM	ORCA CSM
5	5
220 / 487	210 / 465
Long	Long
40	40
40	40
	363 cm / 11' 11" 188 cm / 74" 218 cm / 86" 85 cm / 34" 48 cm / 19" ORCA CSM 5 220 / 487 Long 40

LIGHTWEIGHT CONSOLE RIBS.

SUPERTENDER 365 DELUXE CONSOLE RIB

HONDA

ALL THE LUXURY YOU WANT IN A SMALL CONSOLE RIB, AT A WEIGHT AND VALUE YOU WON'T BELIEVE.

Walker Bay offers you more options in a lightweight Console RIB than anyone else. With a choice of 3 different hulls and two different console configurations you are sure to find the right option for you. Choose between the Supertender DuraTech[™] deep V-Hull which is perfect for heavy wind chop or bigger water conditions, the super durable Genesis Duralight hull with a medium V and built to hold up to rocks and anything you can throw at it, or the Superlight DuraLight hull with its early planing and super light weight.





LIGHTWEIGHT CONSOLE DELUXE RIBS

HONDA WALKER BAY **GENESIS 340 DLX CONSOLE**

Genesis is incredibly durable and loaded with more features than any other small RIB in its class. With a more comfortable ride than aluminum hulls, the DuraLight hull is the only injection molded polypropylene RIB in the world. The hull is virtually indestructible and comes with a 10 year warranty.



SUPERTENDER **DELUXE CONSOLE**

Built using DuraTech™ foam-core construction, the Supertender Console RIB has a deeper V than Genesis. It is perfect for rougher conditions and those who prefer a more standard construction material. Supertenders have multiple lifting point options to make them easy to incorporate into any davit system.



GENESIS DELUXE CONSOLE

Walker Bay's Deluxe Console is designed to offer the ultimate in features, storage and comfort. The proprietary designed console offers more legroom for the driver, creating an exceptionally comfortable riding position. Integrated seat cushions and backrest, storage beneath both the mid and rear seat via removable trays, and a bow locker option, give passengers tons of storage space and the feeling of being in a boat that is twice the price.

	SUPERTENDER	SUPERTENDER	GENESIS 340	GENESIS 310	GENESIS 310
	365 STX CONSOLE	325 STX CONSOLE	DX CONSOLE	DX CONSOLE	LX CONSOLE
OVERALL LENGTH OVERALL BEAM INSIDE LENGTH INSIDE BEAM TUBE DIAMETER TUBE MATERIAL	365 cm / 12' 170 cm / 67" 272 cm / 107" 78 cm / 30.5" 46 cm / 18" ORCA CSM or Heytex PVC	325 cm / 10' 8" 163 cm / 64" 236 cm / 93" 78 cm / 30.5" 43 cm / 17" ORCA CSM or Heytex PVC	340 cm / 11' 2" 165 cm / 65" 245 cm / 97" 76 cm / 30" 45 cm / 17.5" ORCA CSM or Heytex PVC	310 cm /10' 2" 165 cm / 65" 245 cm / 97" 76 cm / 30" 43 cm / 17" ORCA CSM or Heytex PVC	310 cm /10' 2" 165 cm / 65" 245 cm / 97" 76 cm / 30" 43 cm / 17" ORCA CSM or Heytex PVC
PERSON CAPACITY	6	5	5	4	4
WEIGHT kg / Ibs	106 / 233	118 / 259	103 / 226	101 / 221	101 / 221
SHAFT LENGTH	Short / Long	Short	Short	Short	Short
RECOMMENDED HP	20	20	20	15	15
MAXIMUM HP	30	30	30	20	20

LIGHTWEIGHT CONSOLE RIBS

SUPERTENDER LIGHT CONSOLE

The Supertender Light Console Rib is for people looking for a rugged console boat which can take the roughest conditions they need it to, while offering more open space in the boat for gear and passengers.

SUPERLIGHT LIGHT CONSOLE

The Superlight Light Console package is for those looking for the ultimate in lightweight, early planing and affordability in a small console tender. The design is so efficient it can plane two average-sized adults (up to 190lbs each) with a 9.8 engine at a weight totalling 318 pounds, including the engine, boat and all rigging.

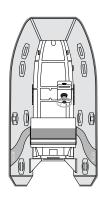
SUPERLIGHT 310 SLRX CONSOLE

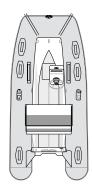




Walker Bay's Light Console is designed to provide more space while also being more affordable. The light console includes a flip-up rear seat storage compartment, podium style console with stainless helm and handrail, and overall more space for gear and other belongings in an open boat.







SUPERTENDER 365 ST LIGHT CONSOLE	SUPERTENDER 325 ST LIGHT CONSOLE	SUPERLIGHT 310 SLRX LIGHT CONSOLE
265 cm / 12' 170cm / 67" 272 cm / 107" 78 cm / 30.5" 46 cm / 18" ORCA CSM or Heytex PVC 5 138 / 303 Short / Long 20	325 cm / 10' 8" 163 cm / 64" 236 cm / 93" 78 cm / 30.5" 43 cm / 17" ORCA CSM or Heytex PVC 5 111 / 244 Short 20	310 cm / 10' 2" 151 cm / 60" 216 cm / 85" 68 cm / 27" 42 cm / 16.5" ORCA CSM or Heytex PVC 4 44 / 97 Short 10
30	30	20

OVERALL LENGTH OVERALL BEAM INSIDE LENGTH **INSIDE BEAM** TUBE DIAMETER TUBE MATERIAL

PERSON CAPACITY WEIGHT kg / lbs SHAFT LENGTH RECOMMENDED HP MAXIMUM HP

GENESIS G2. MORE FEATURES. INCREDIBLY DURABLE.

Genesis Open Tenders are the only injection molded polypropylene RIBs in the world. Incredibly durable and feature-loaded with a virtually indestructible hull, they are designed to ride smoother, perform better and last longer.

DuraLight[™]. A better alternative to hard riding aluminum hulls.

ALUMINUM HU

- 1-5 Year Warranty
- Impact can permanent dent the hull
- Scratches are visible & allow for corrosion over
- Extremely jarring & uncomfortable ride
- Lightweight material
- Expensive





DURALITE [™] HULL	
 10 Year Warranty Incredibly impact resistant Scratches are less apparent & do not affect hull integrity Extremely forgiving & comfortable ride Very lightweight material Exceptional value 	
	 10 Year Warranty Incredibly impact resistant Scratches are less apparent & do not affect hull integrity Extremely forgiving & comfortable ride Very lightweight material





MORE STANDARD FEATURES

With every Walker Bay boat the true beauty is in the details. Every small point has beed considered in the Genesis line of inflatables and it is all packaged together with revolutionary construction.

- Removable tube system
- Removable non-skid floor
- Integrated stainless steel handle on bow storage and seat compartment
- Durable aluminum folding transom
- 3 stainless steel davit lifting points
- Integrated bow eye / front davit lifting point
- Two wheels in the hull™
- Convenient carry handles
- Removable keel strip
- 3-layer reinforced seams
- Integrated bow / seat storage
- One-piece DuraLight™ hull



GENESIS G2 RIBs



Genesis most impressive feature is performance with exceptional maneuverability and handling. With its deep V-Hull design and DuraLight[™] construction it is able to cut through rough water while absorbing vibration for an incredibly smooth ride.

Built-in trim tabs promote earlier planing and incorporate launching wheels.





The Deluxe seat is wide and comfortable with an extra-large storage compartment and 2 cup holders.

A draining, non-skid flat floor has a bilge underneath to keep water away.



OVERALL LENGTH OVERALL BEAM INSIDE LENGTH INSIDE BEAM TUBE DIAMETER TUBE MATERIAL

PERSON CAPACITY WEIGHT kg / lbs SHAFT LENGTH RECOMMENDED HP MAXIMUM HP







GENESIS DELUXE RIBs

The Genesis Deluxe RIB sets a new standard in small boat design. The deluxe has more storage including a bow locker and large storage hatch in the seat and two large cup holders. With unmatched motoring performance, interior seating, and cockpit space the Genesis Deluxe RIB offers more than any other boat in its class.

GENESIS LIGHT RIBs

Comfort and practicality all in one package. For those concerned with weight and portability, our lightest Genesis hull RIB performs just like the deluxe but is easier to carry. Quick to plane, super durable and easy to store, the Genesis LX comes with a cup holder and a small storage compartment in the seat for valuables. A smart choice for those who want the basics.

340 DX	310 DX	310 LX	270 LX
340 cm / 11' 2" 165 cm / 65"	310 cm /10' 2" 165 cm / 65"	310 cm / 10' 2" 165 cm / 65"	270 cm / 8' 10' 162 cm / 64"
76 cm / 30" 45 cm / 17.5" ORCA CSM or Heytex PVC 5 62 / 137 Short 15 25	76 cm / 30" 43 cm / 17" ORCA CSM or Heytex PVC 4 61 / 135 Short 10	76 cm / 30" 43 cm / 17" ORCA CSM or Heytex PVC 4 57 / 126 Short 10	76 cm / 30" 43 cm / 17" ORCA CSM or Heytex PVC 3 50 / 110 Short 10
20	15	15	10



DURATECH[™]. THE ULTIMATE IN PERFORMANCE AND DURABILITY.

Advanced fiberglass moulding is a revolutionary and environmentally friendly vacuum molding process which results in a hull that is 40% more durable and 30% lighter than traditional fiberglass.

40% HIGHER GLASS TO RESIN CONTENT.

Glass (fabric) = strength and more glass means a stronger hull. The DURATECH[™] process better controls the application of resin resulting in a much higher strength to weight ratio.

A MORE ENVIRONMENTALLY FRIENDLY PROCESS.

The DURATECH[™] closed-mold process lessens styrene emissions and creates a lower emission working environment for operators.




DURATECH[™] CONSTRUCTION.





FOAM CORE VS. NO CORE.

A foam core creates incredible structure and is therefore far stronger under impact. The air core pocket on other hulls gives no structure and allows water to penetrate the hull over time increasing weight and delaminating the hull.



SUPERTENDER RIBS

STX OPEN RIB

The deluxe version of the Supertender comes with an extra-large bow locker that fits a large 6 gallon gas tank or tons of gear. Also included is the deluxe seat with extra storage and two cup holders.

ST OPEN RIB

The ST version is for those who don't require as many features or storage but still want the incredible ride and quality of the Supertender hull. It is lighter in weight and comes with a standard seat including a cup holder and small storage compartment.

The Deluxe seat is wide and comfortable with an extra-large storage compartment and 2 cup holders.





Large Bow Locker fits 6 Gallon Gas Tank. (STX Version)



Various internal transom and hull reinforcement points for different davit lifting options.





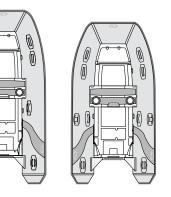
Deep V-Hull directs spray downward

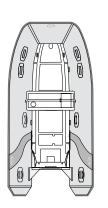
conditions.

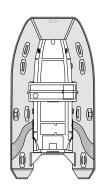
and gives a soild, smooth ride in rough



The Supertender RIB is designed for someone wanting a small but roomy tender that doesn't compromise on features. It offers superior comfort and a smooth ride and has more available storage than any other comparable sized RIB. It is built to last using our proprietary DuraTech[™] construction.









	OPEN 365 STX	OPEN 325 STX	OPEN 365 ST	OPEN 325 ST
OVERALL LENGTH	365 cm / 12'	325 cm / 10' 8"	365 cm / 12'	325 cm / 10' 8"
OVERALL BEAM	170 cm / 67"	163 cm / 64"	170 cm / 67"	163 cm / 64"
INTERNAL LENGTH	272 cm / 107"	236 cm / 93"	272 cm / 107"	236 cm / 93"
INSIDE BEAM	78 cm / 30.5"	78 cm / 30.5"	78 cm / 30.5"	78 cm / 30.5"
TUBE DIAMETER	46 cm / 18"	43 cm / 17"	46 cm / 18"	43 cm / 17"
TUBE MATERIAL	ORCA CSM or	ORCA CSM or	ORCA CSM or	ORCA CSM or
	Heytex PVC	Heytex PVC	Heytex PVC	Heytex PVC
PERSON CAPACITY	6	5	6	5
WEIGHT	106 / 233	82 / 181	99 / 218	76 / 166
SHAFT LENGTH	Short / Long	Short	Short / Long	Short
RECOMMENDED HP	15	15	15	15
MAXIMUM HP	25	25	25	25

SUPERLIGHT RIBS



Light molded seat with integrated storage area and cup holder.



Pronounced chine in hull improves cornering performance and eliminates motor cavitation in turns.



so it is neat and out of the way. (SLRX Version)



DuraTech[™] construction combines vacuum molding technology with an internal foam core for a stronger and lighter hull.

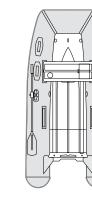


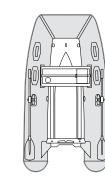


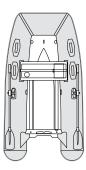
OVERALL LEN OVERALL E INSIDE LEN INSIDE I TUBE DIAM TUBE MATE

PERSON CAPA WEIGHT kg SHAFT LEN RECOMMENDE MAXIMU

The Superlight RIB is the perfect complement of features and comfort in a small tender. It has more interior space due to a wider bow, and its light weight is achieved through our DuraTech[™] molding technique incorporating a high density foam insert to improve stiffness and buoyancy. The innovative floor design has drain channels that keep water away from your feet and allow for improved drainage.







	310 SLR / SLRX	270 SLR	240 SLR
NGTH	310 cm / 10 2"	270 cm / 8' 10"	240 cm / 7' 11"
BEAM	151 cm / 60"	151 cm / 60"	151 cm / 60"
NGTH	216 cm / 85"	176 cm / 69"	76 cm / 30"
BEAM	68 cm / 27"	68 cm / 27"	43 cm / 17"
IETER	42 cm / 16.5"	42 cm / 16.5"	42 / 16.5"
ERIAL	ORCA CSM or	ORCA CSM or	ORCA CSM or
	Heytex PVC	Heytex PVC	Heytex PVC
ACITY	5	4	3
g / lbs	44 / 97	34 / 75	30 / 66
NGTH	Short	Short	Short
ED HP	10	10	8
JM HP	15	15	10

310 SLRX VS. 310 SLR. WHAT'S THE DIFFERENCE?

The 310 SLRX has a flat floor with drain channels and a fuel line recess. It is slightly heavier than the 310 SLR but this extra reinforcement is also made in the hull to allow for the light console to be added and to hold larger outboards when used as a console RIB.



ODYSSEY AIR FLOOR



Light and compact, the ultimate "boat in a bag" (bag included).





Foam core DuraTech[™] molded transom with carrying lip.



Wide bow allows for fuel tank to be in the bow out of the way and improves tracking performance.



INFLATABLE FLOOR

High Pressure 11 psi Inflatable Floor: Constructed from two layers of durable copolymer polyester fabric, joined by thousands of dropstitch fibres and inflated to form a lightweight rigid deck, the Air Floor Series offers performance, combined with effortless setup and takedown.

2 SUPERIOR FABRIC CHOICES

Heytex PVC – Walker Bay uses the best name brand PVC in the industry, German made Heytex PVC.

ORCA CSM (short for Chlorosulfonated material) -Walker Bay uses only Pennel ORCA fabric, the industry standard and best choice for superior protection from UV, abrasion, and fading over time.

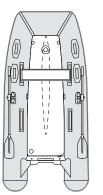


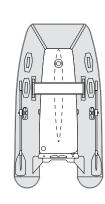


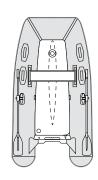


The Odyssey Air Floor is perfect for those who want an inflatable which stores extremely compact and light while still being quick to get on the water. The tapered tube design allows for more room in the bow while the inflatable V-Keel of the 270 and 310 and 11 PSI high pressure floor make the boat track straight in rough chop.









	310 AF	270 AF	240 AF
OVERALL LENGTH	310 cm / 10' 2"	270 cm / 8' 10"	240 cm / 7' 11"
OVERALL BEAM	154 cm / 61"	154 cm / 61"	153 cm / 60"
INSIDE LENGTH	214 cm / 84"	174 cm / 69"	156 cm / 62"
INSIDE BEAM	68 cm / 27"	68 cm / 27"	68 cm / 27"
TUBE DIAMETER	42 cm / 16.5"	42 cm / 16.5"	42 cm / 16.5"
TUBE MATERIAL	ORCA CSM or	ORCA CSM or	Heytex PVC
	Heytex PVC	Heytex PVC	
PERSON CAPACITY	4	3	3
WEIGHT	28 / 62	25 / 55	22 / 49
SHAFT LENGTH	Short	Short	Short
RECOMMENDED HP	8	6	5
MAXIMUM HP	10	8	6

SPECIFICATIONS

38 / 50

45 / 60

125 ltr / 32 gal 57 ltr / 15 gal 45 ltr / 12 gal

68/90

Recommended Power (kw / hp)

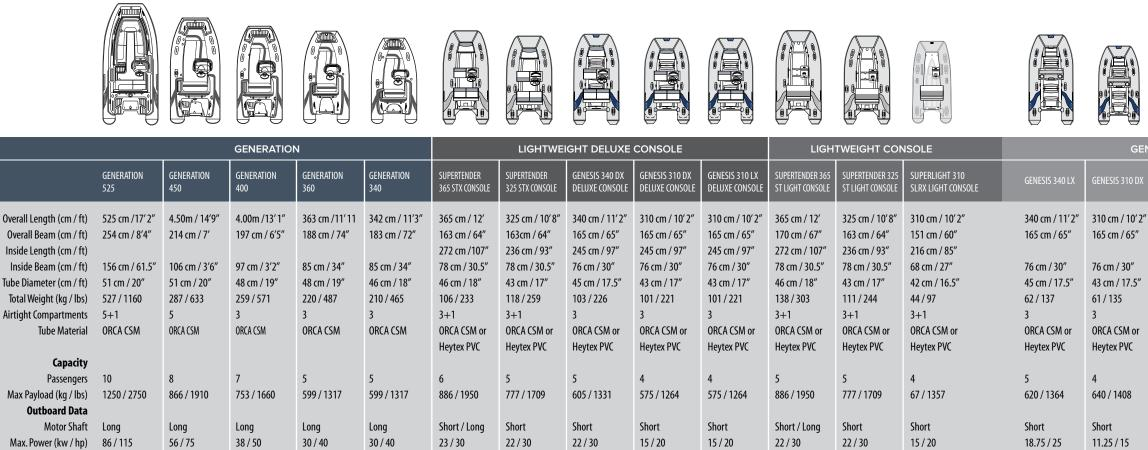
Fuel Tank Capacity (Itr / gal)

Hull Construction

30/40

42 ltr / 11 gal

Hand Lamination Hand Lamination Hand Lamination Hand Lamination DuraTech™



15 / 20

DuraLight™

11.25 / 15

DuraLight™

11.25 / 15

DuraLight™

15 / 20

DuraTech™

15 / 20

DuraTech™

8/10

DuraTech™

All dimensions & weights indicated have a tolerance of plus or minus 3% or 5% respectively. Weights as measured for lifting purposes do not include removable seat and oars. Oars weight is 3.3lbs / 1.5kg and seat weight is 7.5lbs/3.4kg respectively. Published weights are for PVC model.

15 / 20

15 / 20

DuraTech™

30/40

42 ltr / 11 gal



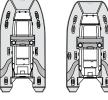
11.25 / 15

DuraLight™

8/10

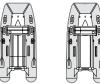
DuraLight™





















ENESIS			SUPERTENDER				SUPERLIGHT				ODYSSEY		
	GENESIS 310 LX	GENESIS 270 LX	SUPERTENDER 365 STX	SUPERTENDER 325 STX	SUPERTENDER 365 ST	SUPERTENDER 325 ST	SUPERLIGHT 310 SLRX	SUPERLIGHT 310 SLR	SUPERLIGHT 270 SLR	SUPERLIGHT 240 SLR	ODYSSEY 310AF	ODYSSEY 270AF	ODYSSEY 240AF
,	310 cm / 10' 2" 165 cm / 65" 76 cm / 30" 43 cm / 17" 57 / 126 3 ORCA CSM or Heytex PVC	270 cm / 8' 10" 162 cm / 64" 76 cm / 30" 43 cm / 17" 50 / 110 3 0RCA CSM or Heytex PVC	365 cm /12' 170 cm / 67" 272 cm / 107" 78 cm / 30.5" 46 cm / 18" 106 / 233 3+1* ORCA CSM or Heytex PVC	325 cm /10'8" 163 cm / 64" 236 cm / 93" 78 cm / 30.5" 43 cm / 17" 82 / 181 3+1* ORCA CSM or Heytex PVC	365 cm /12' 170 cm / 67" 272 cm / 107" 78 cm / 30.5" 46 cm / 18" 99 / 218 3+1* ORCA CSM or Heytex PVC	325 cm /10' 8" 163 cm / 64" 236 cm / 93" 78 cm / 30.5" 43 cm / 17" 76 / 166 3+1* ORCA CSM or Heytex PVC	310 cm / 10' 2" 151 cm / 60" 216 cm / 85" 68 cm / 27" 42 cm / 16.5" 44 / 97 3+1 ORCA CSM or Heytex PVC	310 cm / 10'2" 151 cm / 60" 216 cm / 85" 68 cm / 27" 42 cm / 16.5" 44 / 97 3 0RCA CSM or Heytex PVC	270 cm / 8'10" 151 cm / 60" 176 cm / 69" 68 cm / 27" 42 cm / 16.5" 34 / 75 3 0RCA CSM or Heytex PVC	240 cm / 7'11" 151 cm / 60" 68 cm / 27" 42 cm / 16.5" 30 / 66 3 0RCA CSM or Heytex PVC	310 cm / 10'2" 154 cm / 61" 214 cm / 84" 68 cm / 27" 42 cm / 16.5" 28 / 62 2+2 ORCA CSM or Heytex PVC	340 cm / 11'2" 165 cm / 65" 174 cm / 69" 68 cm / 27" 42 cm / 16.5" 25 / 55 2+2 ORCA CSM or Heytex PVC	240 cm / 7'11" 153 cm / 60" 156 cm /62" 68 cm / 27" 42 cm / 16.5" 22 / 49 2+1 ORCA CSM or Heytex PVC
	4 620 / 1364 Short 11.25 / 15 8 / 10 DuraLight™	3 520 / 1144 Short 8 / 10 8 / 10 DuraLight™	6 950 / 2090 Short / Long 18.75 / 25 11.25 / 15 DuraTech™	5 857 / 1886 Short 18.75 / 25 11.25 / 15 DuraTech™	6 950 / 2090 Short / Long 18.75 / 25 11.25 / 15 DuraTech™	5 857 / 1886 Short 18.75 / 25 11.25 / 15 DuraTech™	5 617 / 1357 Short 11.25 / 15 8 / 10 DuraLight™	5 603 / 1327 Short 11.25 / 15 8 / 10 DuraLight™	4 518 / 1140 Short 11.25 / 15 8 / 10 DuraLight™	3 420 / 924 Short 8 / 10 6 / 8 DuraLight™	4 650 / 1430 Short 8 / 10 6 / 8 Dropstitch	3 540 / 1188 Short 6 / 8 4.5 / 6 Dropstitch	3 420 / 924 Short 4.5 / 6 4 / 5 Dropstitch







walkerbay.com is the place for all your questions and communication on Walker Bay products. There is extensive product information, videos, and owner downloads available. Go to walkerbay.com for more information.

> To find your nearest authorized Walker Bay dealer, please consult our website.. Walker Bay® is a registered trademark of Walker Bay Boats LLC, Copyright© Walker Bay Boats.